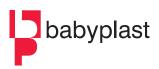
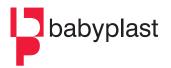
# babyplast The System



## The micro injection moulding machine







The ideal machine for the production of micro parts Suitable for all types of *thermoplastic materials* up to 420°C, metals (MIM), ceramic (CIM), wax. PEEK & CO

#### Micro-injection moulding machine 6/10P

### Maximum performance minimum space

#### The smallest but greatest

Babyplast 6/10P is one of the smallest, fully hydraulic, injection moulding machines. Thanks to the unique concept of the machine platens which act as mould bolsters, the cost and dimensions of the moulds are reduced considerably.

Babyplast 6/10P occupies less than 0,6m<sup>2</sup> of floor space and is extremely quiet (< 68dB)

#### Precision

Babyplast 6/10P Guarantees the highest precision thanks to the injection piston and preplastification of the material.

To obtain the optimum volume of material, there are 5 interchangeable pistons available. It is also possible to move the injection unit off centre.



#### User friendly

- Touch screen colour display.
- Easy to consult pages and user friendly display
- Handles and stores over 100 tool settings
- Back-up on USB memory drive
- Record of last 20 cycles
- Ethernet connections: modbus TCP

Standard mould parts




Rotating table for 2 shot applications



Fixed platen



The difference between Babyplast (left) conventional (right)







#### Applications:

- Production of small precision parts
- Long and short production runs
- Laboratory tests / sample production
- Prototyping
- Medical products / clean room applications
- Technical training

#### Machine with accessories

- Bench
- Chiller
- Drier
- De-humidifier
- Temperature controller max. 90°C.
- Sprue separator

Foot print of only 0,7 mq.

#### The difference:





#### Included:

- Quality control (Cycle time/cushion/injection time)
- Automatic shut down in case of alarm
- De-compression
- Two injection pressures
- Possibility for off centre injection
- Temperature tolerance band
  DID temperature control
- PID temperature controlStand-by temperature
- Speed control on all movements
- Mould safety
- 2 clamp speeds
- Central ejector with up to 9 strokes
- Speed and pressure control on ejector
- Removable tie bars
- Ejector return sensor
- Easy to consult pages and user friendly display
- Multi-lingual
- Handles and stores over 100 tool settings
- Part counter settings for production batches
- Integrated 4 zone cooling water manifold
- USB socket
- Intrusion programme
- Hour meter
- Sprue break
- Injection and clamp positions monitored via transducers
- Electronic transducer for pressure control
- Inverter for motor speed control
- Colour touch screen display.
- 4th zone for mould temperature control

#### Optional:

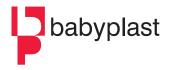
- Mixer nozzle (static mixer)
- Euromap 67
- Accumulator for injection speed.
- Shut off nozzle
- Nozzle with tip for injecting directly into part.
- 5th mould heater zone
- Hydraulic or pneumatic core pull
- Ethernet modbus
- Interface for second injection unit for 2 shot applications
- LSR injection unit
- Rotating table
- Air blow
- Cooling ring for moving platen
- Special spec. For high temperature materials
- Hot runners
- Output for wiper arm to reject parts

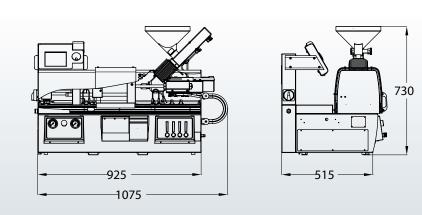
#### Accessories:

- Bench with space for chiller
- Drier
- Loader for plastic materials (electric or Venturi)
- Temperature controller for moulds
- Sprue separator
- Electrical cabinet for accessories
- Set of drawers for moulds



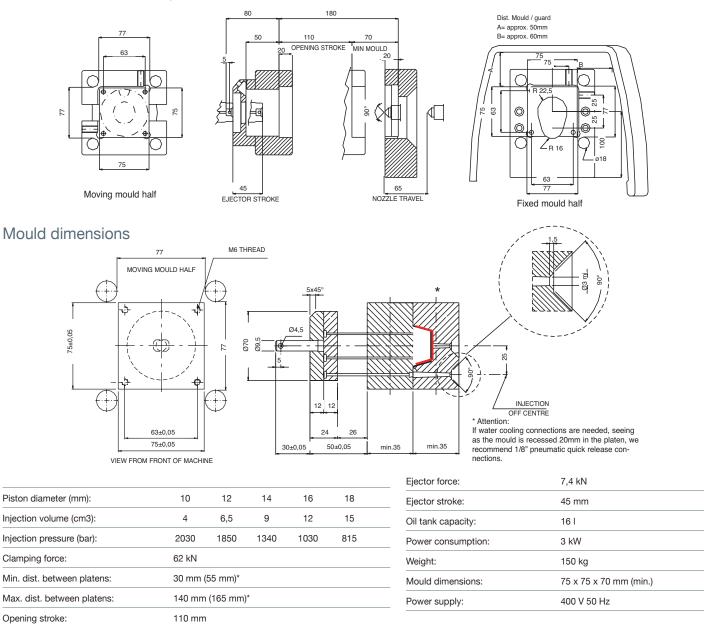






Micro-injection moulding machine 6/10P technical data

#### Dimensions of machine platens



\*Possible by moving spacers

We reserve the right to make modifications at any time

Drawings are not to scale